# Magnetic Holdin CZW400A-K Magnetic Holding DC Contactor

(m)



## USES

This product realizes zero power connection when working. It is suitable for 5G, charging pile, telecommunication communication equipment, automation equipment, electric vehicle, energy-saving and environmental protection system, road traffic lighting system, programmable power supply and uninterrupted power supply equipment.

CZW	<u>400A</u>	<u>-K</u>	<u>-C</u>	<u>-S</u>	<u>- 🗆</u>	<u>- 🗆</u>	<u>/24V</u>
1	2	3	4	5	6	7	8

1 Product type

- 2 Rated current
- 3 Megnetic holding structure: K Two joint magnetic retention(Single coil, Two joint self-locking); 2K Three joint magnetic retention(Double coil, Three joint self-locking)
- 4 Magnetic blowouts
- 5 Auxiliary switch: None Without auxiliary switch; S With auxiliary switch
- 6 Mounting bracket type: M Horizontal (default), 1L One vertical, 2L Two vertical
- 7 Other function codes: I: With suppressor diode, R: With pre-charged resistance
- 8 Coil rated voltage: 6V,12V,24V,36V,48V,60V,72V,84V,120V,150V,220V etc.

#### **USE OF THE ENVIRONMENT ORDER INSTRUCTION** Contact lead M10 tightening ⇒20.5 appropriate U.N.W. 1350g Coil lead-out torque (N.m) $\geq$ 0.8 appropriate Package QTY. 20PCS Ambient temperature **-25~+70**℃ Relative humidity +20°C 98% 3G, 1~50Hz amplitude 0.5mm Vibration freq. atthe fixed (60 $\sim$ 100) time/minute Concussion 2000m Altitude Installation direction Random Mounting bracket type M Horizontal (default), 1L One vertical, 2L Two vertical International protection IP40 (According IEC60947)

## ORDER FORM DESCRIPTION

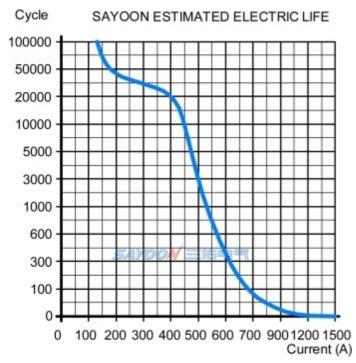
When ordering, please state the following: name, full model, control coil voltage specification, installation frame type, whether with auxiliary contact, order quantity. For example: Magnetic Holding DC Contactor CZW400A-K/24V 100pcs, indicating the load rated current 400A, without auxiliary contact, default mounting bracket, coil control voltage 24V purchase 100pcs. Special voltage specification products, such as user needs can be special order.

### TECHNICAL PARAMETERS

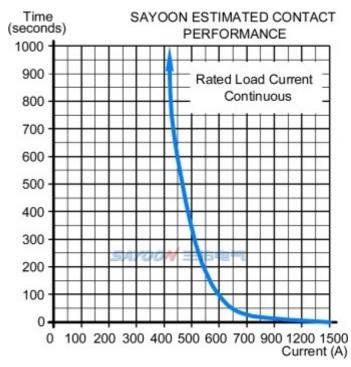
(Version 1.62)

SAYOON Product Type	CZW400A-K
Contact form	1 Circuit
Coil Rated voltage (DC V)	6V,12V,24V,36V,48V,60V,72V,84V,120V,150V,220V etc.
Contact voltage (DC V)	≤80V
Rated load current of contact 48V circuit (DC-1)	400A
Typical voltage drop across contacts per 100A	≤80mV
The cooling pull-in voltage at (20±5) $^\circ\!\!\mathbb{C}$ (V)	≤80%
The cooling drop-out voltage at (20±5) $^\circ\!\!\mathbb{C}$ (V)	≤80%
Working voltage range of $40^{\circ}$ C coil	0.8-1.2Us
Pulse dration	200ms≤t≤1s
Operating frequency(square wave)	1 minute≤6 times
Insulation Resistance	100ΜΩ
Electric strength to resist	50Hz/60Hz 2200VAC 1minute
Typical fault currents which can be ruptured	1500A/5ms at 48V DC
Coil power (W)	K Start: 18-30, Keep: 0
Temperature rise of coil (K)	Normal temperature
Temperature rise on outgoing terminal (K)	≤65
Electrical life	10,000 times
Mechanical life	300,000 times
Work specification	Continuous
Contact material	Ag alloy
Load terminal type	M10 Screw

### LOAD CHARACTERISTIC CURVE







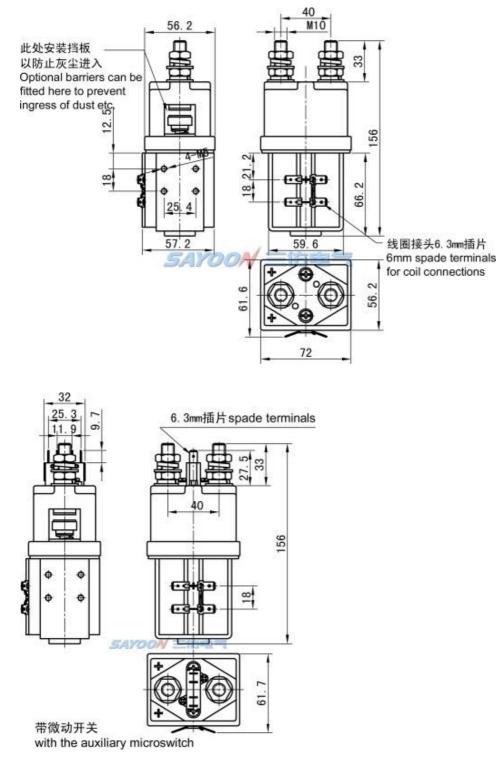
# CE FC RoHS

# OTHER TECHNICAL PARAMETERS

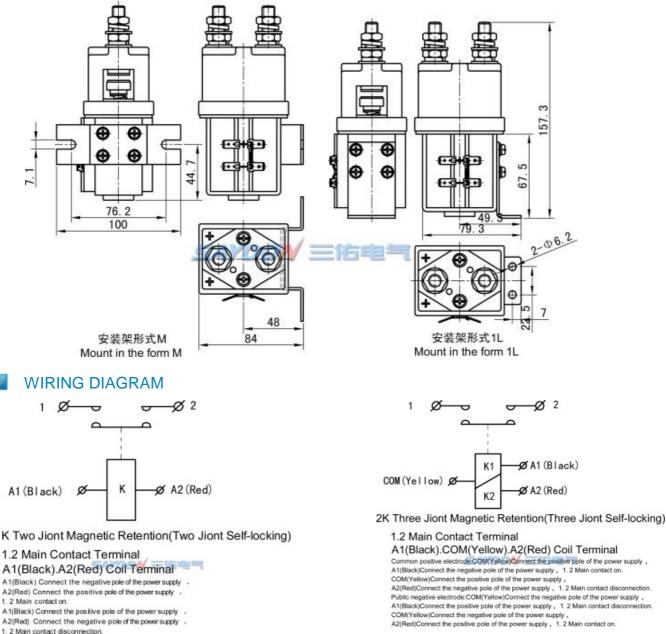
Coil terminal type	6.3mm spade terminals
Auxiliary contact rated load (optional)	2A/48VDC, 5A/24VDC
Testing organization certification	CE,FCC,CCC

Note:As regarding to the different using environments of customers which requires different focus of the functions, and in order to improve the comprehensive properties of our products, sayoon may adjust the coil parameters, temperature rise and so on. The above parameters are for reference only, For details, please refer to the guidelines for selection and use of the SAYOON DC contactor.

# INSTALLATION DIAGRAM







### FEATURES

5/2/00N 三佑

Suitable for electric forklift, battery cars, tractors, excavators, brick machine, cleaning vehicles, automotive air-conditioning, communication power supply, uninterruptible power supply, power supply switches such as electroplating electronic control system control circuit, has the advantages of small volume, large load capacity, long service life, easy maintenance and other characteristics, welcomed by users. The products in accordance with the standard of the JB2286-78, JB3974-85, YD / 585-92, YD / T512-92 requirements; the plant and related test unit test, meet the standard requirements, the user use for many years, the maximum to meet user needs, quality and reliable.

#### 3D NUMERICAL AND MODELING INTERACTIVE DISPLAY

CZW400A-K-M: <u>http://www.sayoon.com/en/v3d/p.html?type=czw400a-m</u> CZW400A-K-L: <u>http://www.sayoon.com/en/v3d/p.html?type=czw400a-l</u> CZW400A-K-S-M: <u>http://www.sayoon.com/en/v3d/p.html?type=czw400a-s-m</u>