











DC Contactor

QCC14-150A/11 DC Contactor



USES

This product have one normally open and one normally close contact, for electric vehicles, telecommunication equipment, engineering machinery, car batteries, electric forklift trucks, trains, ships, electronic control systems such as uninterruptible power supply.

QCC14	<u>-150A</u>	<u>-</u> _	<u>/10</u>	/60V
1	2	3	4	5

- 1 Product type
- 2 Rated current
- 3 Mounting bracket type: None L2 Vertical right (default), L1 Vertical left, M2 Horizontal right, M1 Horizontal left
- 4 Contact structure
- 5 Coil rated voltage: 6V,12V,24V,36V,48V,60V,72V,84V,120V,150V,220V etc.

USE OF THE ENVIRONMENT

ORDER INSTRUCTION

Contact lead M11 tightening	≯4.5 appropriate	U.N.W.	644g	
Coil lead M4 tightening torque	≯1.2 appropriate	Package QTY.	50 PCS	
Ambient temperature	-25~+70℃	Meas.(cm)	49*30.5*22.8	
Relative humidity	+20℃ 98%			
Vibration freq. atthe fixed	3G, 1 \sim 50Hz amplitude 0.5mm			
Concussion	(60 \sim 100) time/minute \sim			
Altitude	2000m			
Installation direction	Random	Mounting bracket type	None - L2 Vertical right (default), L1	
International Protection IP40 (According IEC60947)			Vertical left, M2 Horizontal right, M1 Horizontal left	

ORDER FORM DESCRIPTION

When ordering, please state the following: name, full model, control coil voltage specification, installation frame type, whether with auxiliary contact, order quantity. For example: DC Contactor QCC14-100A/11/24V 100pcs, indicating the load rated current 100A, without auxiliary contact, default mounting bracket, coil control voltage 24V purchase 100pcs. Special voltage specification products, such as user needs can be special order.









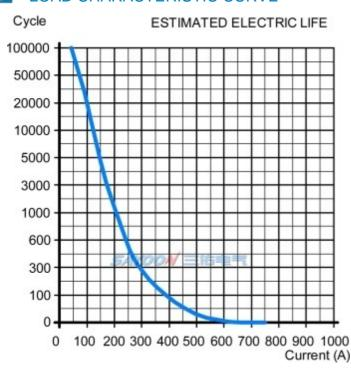


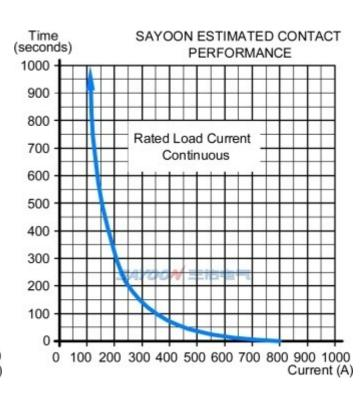
TECHNICAL PARAMETERS

(Version 1.54)

QCC14-150A/11		
1 NO 1 NC		
6V,12V,24V,36V,48V,60V,72V,84V,120V,150V,220V etc.		
≤60V		
100A		
≤80mV		
≤70%		
≤35%, ≥5%		
0.8-1.2Us		
25ms		
15ms		
10ms		
3ms		
20ΜΩ		
50Hz/60Hz 1000VAC 1minute		
800A/5ms at 48V DC		
8-13		
≤60		
≤65		
20,000 times		
300,000 times		
Continuous		

LOAD CHARACTERISTIC CURVE















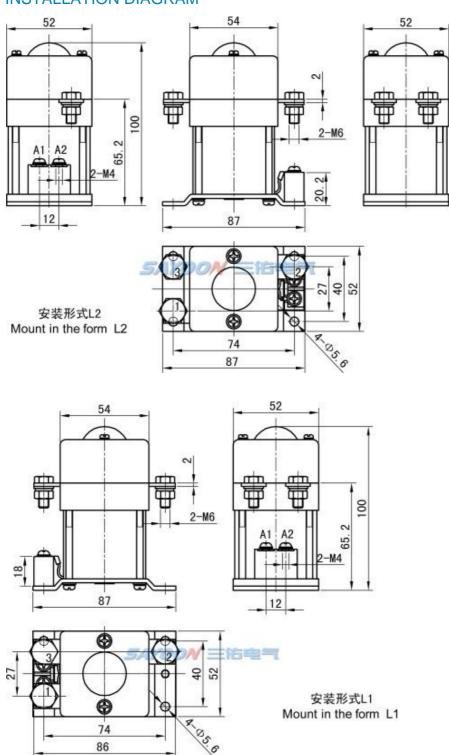


OTHER TECHNICAL PARAMETERS

Contact material	Ag alloy
Load terminal type	M6 Screw
Coil terminal type	M4 Screw
Testing organization certification	CE,FCC

Note: As regarding to the different using environments of customers which requires different focus of the functions, and in order to improve the comprehensive properties of our products, sayoon may adjust the coil parameters, temperature rise and so on. The above parameters are for reference only, For details, please refer to the guidelines for selection and use of the SAYOON DC contactor.

INSTALLATION DIAGRAM











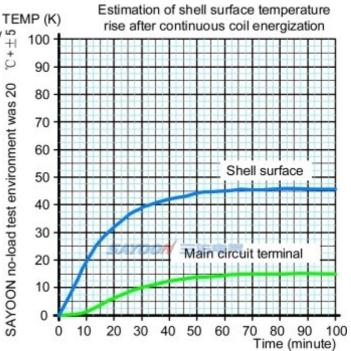




WIRING DIAGRAM

Single Pole Double Throw (Changeover) Contactor + 1.2.3 Contact Terminal A1.A2 Coil Terminal

TEMPERATURE RISE CURVE



FEATURES

Suitable for electric forklift, battery cars, tractors, excavators, brick machine, cleaning vehicles, automotive air-conditioning, communication power supply, uninterruptible power supply, power supply switches such as electroplating electronic control system control circuit, has the advantages of small volume, large load capacity, long service life, easy maintenance and other characteristics, welcomed by users. The products in accordance with the standard of the JB2286-78, JB3974-85, YD / 585-92, YD / T512-92 requirements; the plant and related test unit test, meet the standard requirements, the user use for many years, the maximum to meet user needs, quality and reliable.