# SW200 DC Contactor

(m)



#### **USES**

This product have one normally open contact, for electric vehicles, telecommunication equipment, engineering machinery, car batteries, electric forklift trucks, trains, ships, electronic control systems such as uninterruptible power supply.

SW200	-□	<u>- 🛛</u>	<u>/24V</u>
1	2	3	4

Product type 1

2 Other function codes

- 3 Working system: CO Continuous; INT Intermittent
- 4 Coil rated voltage: 6V,12V,24V,36V,48V,60V,72V,84V,120V,150V,220V etc.

### **USE OF THE ENVIRONMENT**

#### **ORDER INSTRUCTION** U.N.W. Contact lead M10 tightening ⇒20.5 appropriate 1350g Coil lead-out torque (N.m) ⇒0.8 appropriate Package QTY. 20PCS Ambient temperature **-25~+70**℃ Relative humidity +20°C 98% Vibration freq. atthe fixed 3G, 1~50Hz amplitude 0.5mm Concussion (60 $\sim$ 100) time/minute Altitude 2000m Installation direction M Horizontal (default), 1L One Random Mounting bracket type vertical, 2L Two vertical International protection IP40 (According IEC60947)

### **ORDER FORM DESCRIPTION**

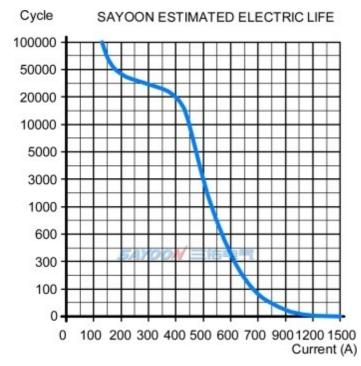
When ordering, please state the following: name, full model, control coil voltage specification, installation frame type, whether with auxiliary contact, order quantity. For example: DC Contactor CZW400A/24V 100pcs, indicating the load rated current 400A, without auxiliary contact, default mounting bracket, coil control voltage 24V purchase 100pcs. Special voltage specification products, such as user needs can be special order.

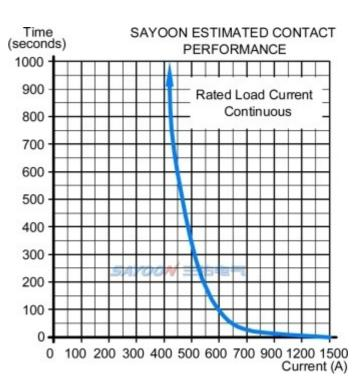
(Version 1.72)

#### TECHNICAL PARAMETERS

SAYOON Product Type	SW200
Contact form	1 NO
Coil Rated voltage (DC V)	6V,12V,24V,36V,48V,60V,72V,84V,120V,150V,220V etc.
Contact voltage (DC V)	≤80V
Rated load current of contact 48V circuit (DC-1)	400A
Typical voltage drop across contacts per 100A	≤80mV
The cooling pull-in voltage at (20±5) $^\circ\! {\rm C}$ (V)	≤70%
The cooling drop-out voltage at (20±5) $^\circ\!\mathrm{C}$ (V)	≤35%, ≥5%
Working voltage range of 40 °C coil	0.8-1.2Us
Drop-out time (n/o contacts to open)	50ms
Pull-in time (n/o contacts to close)	10ms
Maximum bounce time for contact connection	10ms
Maximum bounce time for contact disconnection	3ms
Insulation resistance	20ΜΩ
Electric strength to resist	50Hz/60Hz 1000VAC 1minute
Typical fault currents which can be ruptured	1500A/5ms at 48V DC
Coil power (W)	13-30
Temperature rise of coil (K)	≤60
Temperature rise on outgoing terminal (K)	≤65
Electrical life	20,000 times
Mechanical life	300,000 times
Work specification	Continuous (default) or Intermittent
Contact material	Ag alloy
Load terminal type	M10 Screw
Coil terminal type	6.3mm spade terminals
Auxiliary contact rated load (optional)	2A/48VDC, 5A/24VDC
Auxiliary contact form(choose)	1 NO 1 NC

### LOAD CHARACTERISTIC CURVE





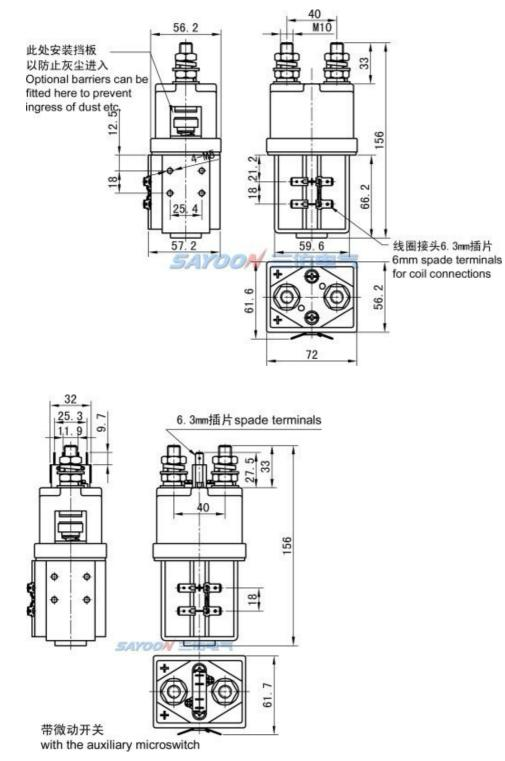
## OTHER TECHNICAL PARAMETERS

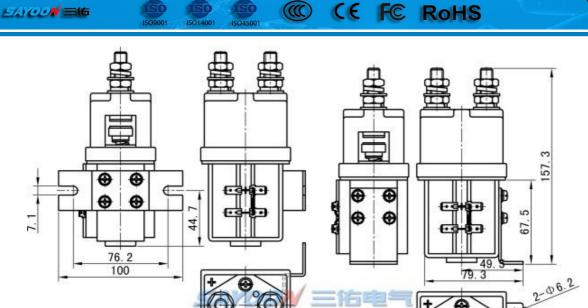
#### Testing organization certification

CCC,CE,FCC

Note:As regarding to the different using environments of customers which requires different focus of the functions, and in order to improve the comprehensive properties of our products, sayoon may adjust the coil parameters, temperature rise and so on. The above parameters are for reference only, For details, please refer to the guidelines for selection and use of the SAYOON DC contactor.

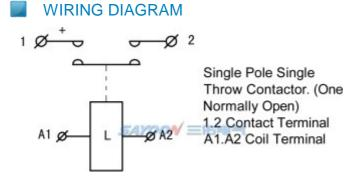
#### **INSTALLATION DIAGRAM**





48

84



安装架形式M

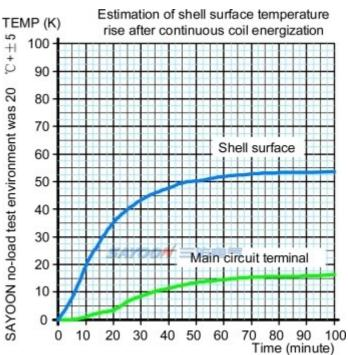
Mount in the form M

#### TEMPERATURE RISE CURVE

安装架形式1L

Mount in the form 1L

7



### **FEATURES**

Suitable for electric forklift, battery cars, tractors, excavators, brick machine, cleaning vehicles, automotive air-conditioning, communication power supply, uninterruptible power supply, power supply switches such as electroplating electronic control system control circuit, has the advantages of small volume, large load capacity, long service life, easy maintenance and other characteristics, welcomed by users. The products in accordance with the standard of the JB2286-78, JB3974-85, YD / 585-92, YD / T512-92 requirements; the plant and related test unit test, meet the standard requirements, the user use for many years, the maximum to meet user needs, quality and reliable.

(m)

CE FC RoHS

#### 3D NUMERICAL AND MODELING INTERACTIVE DISPLAY

SW200-M: http://www.sayoon.com/en/v3d/p.html?type=czw400a-m

SW200-L: http://www.sayoon.com/en/v3d/p.html?type=czw400a-l

SW200-S-M: http://www.sayoon.com/en/v3d/p.html?type=czw400a-s-m