











DC Contactor

SW822 DC Contactor



USES

This product have four normally open contact, for electric tricycle, electric machinery and equipment, recreational vehicles, floor sweeper, system, ceramic machine, throwing cars, brick car, clean cars, solar boats

| SW822 | - 🗆 | - 🗆 | /24V |
|-------|-----|-----|------|
| 1 | 2 | 3 | 4 |

- 1 Product type
- 2 Other function codes
- 3 Working system: CO Continuous; INT Intermittent
- 4 Coil rated voltage: 6V,12V,24V,36V,48V,60V,72V,84V,120V,150V,220V etc.

USE OF THE ENVIRONMENT

ORDER INSTRUCTION

| Contact lead M8 tightening | ≯9.0 appropriate | U.N.W. | 1000g |
|-----------------------------|---|-----------------------|--|
| Coil lead-out torque (N.m) | ⇒0.8 appropriate | Package QTY. | 30 PCS |
| Ambient temperature | -25~+70 ℃ | Meas.(cm) | 36*32.5*35.5 |
| Relative humidity | +20℃ 98% | | |
| Vibration freq. atthe fixed | 3G, 1 \sim 50Hz amplitude 0.5mm | | |
| Concussion | (60 \sim 100) time/minute ς | | |
| Altitude | 2000m | | |
| Installation direction | Random | Mounting bracket type | M Horizontal (default), 2L Two vertical, 4L Four vertical |
| International protection | IP40 (According IEC60947) | | |

ORDER FORM DESCRIPTION

When ordering, please state the following: name, full model, control coil voltage specification, installation frame type, whether with auxiliary contact, order quantity. For example: DC Contactor CZWJ100A-2T/24V 100pcs, indicating the load rated current 100A, without auxiliary contact, default mounting bracket, coil control voltage 24V purchase 100pcs. Special voltage specification products, such as user needs can be special order.









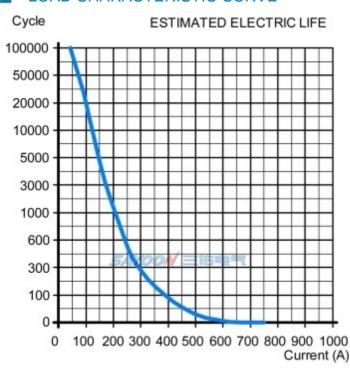


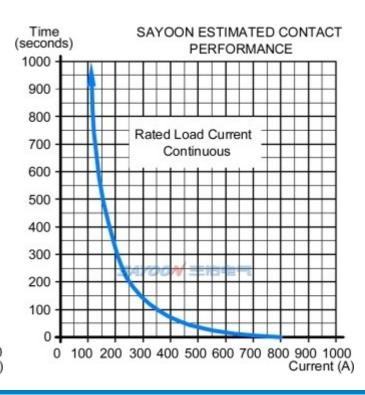
TECHNICAL PARAMETERS

(Version 1.47)

| SW822 | | |
|--|--|--|
| 4 NO | | |
| 6V,12V,24V,36V,48V,60V,72V,84V,120V,150V,220V etc. | | |
| ≤60V | | |
| 100A | | |
| ≤80mV | | |
| ≤70% | | |
| ≤35%, ≥5% | | |
| 0.8-1.2Us | | |
| 40ms | | |
| 12ms | | |
| 10ms | | |
| 3ms | | |
| 20ΜΩ | | |
| 50Hz/60Hz 1000VAC 1minute | | |
| 800A/5ms at 48V DC | | |
| 14-23 | | |
| ≤80 | | |
| ≤65 | | |
| 20,000 times | | |
| 300,000 times | | |
| Continuous or Intermittent(default) | | |
| | | |

LOAD CHARACTERISTIC CURVE















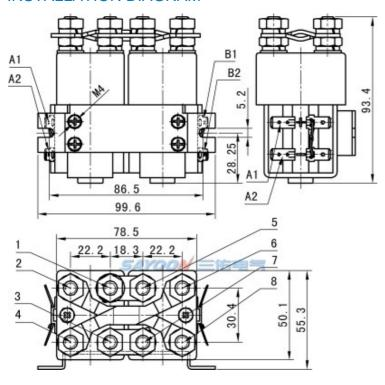


OTHER TECHNICAL PARAMETERS

| Contact material | Ag alloy |
|---|-----------------------|
| Load terminal type | M8 Screw |
| Coil terminal type | 6.3mm spade terminals |
| Auxiliary contact rated load (optional) | 2A/48VDC, 5A/24VDC |
| Testing organization certification | CE,FCC |

Note: As regarding to the different using environments of customers which requires different focus of the functions, and in order to improve the comprehensive properties of our products, sayoon may adjust the coil parameters, temperature rise and so on. The above parameters are for reference only, For details, please refer to the guidelines for selection and use of the SAYOON DC contactor.

INSTALLATION DIAGRAM





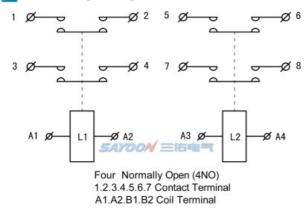


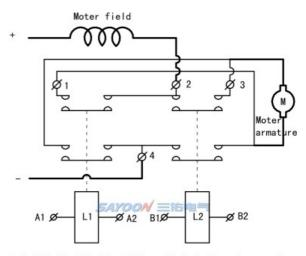






WIRING DIAGRAM

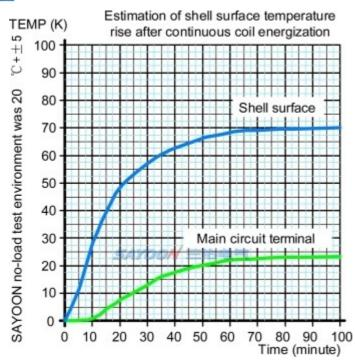




Paired Double Pole Single Throw Contactor for motor reversing. 1.2.3.4 Contact Terminal

A1. A2. B1. B2 for the two sets of coil terminal

TEMPERATURE RISE CURVE



FEATURES

Suitable for electric forklift, battery cars, tractors, excavators, brick machine, cleaning vehicles, automotive air-conditioning, communication power supply, uninterruptible power supply, power supply switches such as electroplating electronic control system control circuit, has the advantages of small volume, large load capacity, long service life, easy maintenance and other characteristics, welcomed by users. The products in accordance with the standard of the JB2286-78, JB3974-85, YD / 585-92, YD / T512-92 requirements; the plant and related test unit test, meet the standard requirements, the user use for many years, the maximum to meet user needs, quality and reliable.

3D NUMERICAL AND MODELING INTERACTIVE DISPLAY

SW822-M: http://www.sayoon.com/en/v3d/p.html?type=czwj100a-2t-m