DC Contactor

ZJW100A DC Contactor

(



USES

This product have one normally open contact, for electric vehicles, telecommunication equipment, engineering machinery, car batteries, electric forklift trucks, trains, ships, electronic control systems such as uninterruptible power supply.

ZJW	<u>100A</u>	<u>-S</u>	<u>-C</u>	<u>-K</u>	<u>-M</u>	<u>- 🗆</u>	<u>/24V</u>
1	2	3	4	5	6	7	8

- 1 Product type
- 2 Rated current
- 3 Auxiliary switch: None Without auxiliary switch; S With auxiliary switch
- 4 Magnetic blowouts
- 5 Megnetic holding structure: K Two joint magnetic retention(Single coil, Two joint self-locking); 2K Three joint magnetic retention(Double coil, Three joint self-locking)
- 6 Mounting bracket type: M Horizontal (default), 1L One vertical, 2L Two vertical, X Oblique, 1LW One vertical
- 7 Other function codes: I: With suppressor diode, R: With pre-charged resistance ,U: Increase rated current 200A, CO: Continuous , IN: Intermittent
- 8 Coil rated voltage: 6V,12V,24V,36V,48V,60V,72V,84V,96V,120V,150V,220V etc.

USE OF THE EN	/IRONMENT	ORDER INSTRUCTION		
Contact lead M8 tightenin	\Rightarrow 9.0 appropriate	U.N.W. (Includes Horizontal	431g(-M)	
Coil lead-out torque (N.m) \Rightarrow 0.8 appropriate	Package QTY.	60PCS	
Ambient temperatur	-25~+70 ℃			
Relative humidit	+20 °C 98%			
Vibration freq. atthe fixe	$3G$, 1 \sim 50Hz amplitude 0.5mm			
Concussio	(60 \sim 100) time/minute \sim			
Altitud	e 2000m			
Installation directio	Random	Mounting bracket type	M Horizontal (default), 1L One vertical,	
International protectio	International protection IP40 (According IEC60947)		2L Two vertical, X Oblique, 1LW One vertical horizontal,2N Rear	

ORDER FORM DESCRIPTION

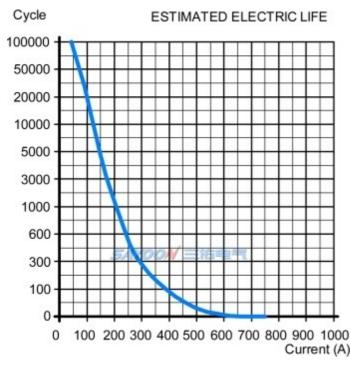
When ordering, please state the following: name, full model, control coil voltage specification, installation frame type, whether with auxiliary contact, order quantity. For example: DC Contactor CZW100A/24V 100pcs, indicating the load rated current 100A, without auxiliary contact, default mounting bracket, coil control voltage 24V purchase 100pcs. Special voltage specification products, such as user needs can be special order.

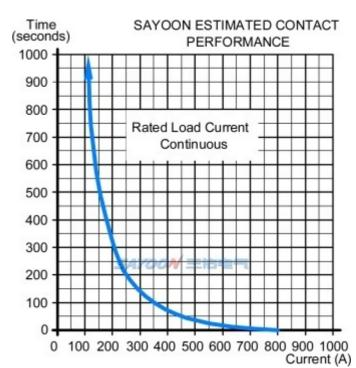
TECHNICAL PARAMETERS

(Version 1.55)

SAYOON Product Type	ZJW100A		
Contact form	1 NO		
Coil Rated voltage (DC V)	6V,12V,24V,36V,48V,60V,72V,84V,96V,120V,150V,220V		
Contact voltage (DC V)	≤80V		
Rated load current of contact 48V circuit (DC-1)	100A		
Typical voltage drop across contacts per 100A	≤80mV		
The cooling pull-in voltage at (20±5) $^\circ\!\mathbb{C}$ (V)	≤70%		
The cooling drop-out voltage at (20±5) $^\circ\!\!\mathbb{C}$ (V)	≤35%, ≥5%		
Working voltage range of 40° C coil	0.8-1.2Us		
Drop-out time (n/o contacts to open)	25ms		
Pull-in time (n/o contacts to close)	5ms		
Maximum bounce time for contact connection	10ms		
Maximum bounce time for contact disconnection	3ms		
Insulation resistance	20ΜΩ		
Electric strength to resist	50Hz/60Hz 1000VAC 1minute		
Typical fault currents which can be ruptured	800A/5ms at 48V DC		
Coil power (W)	8-13		
Temperature rise of coil (K)	≤60		
Temperature rise on outgoing terminal (K)	≤65		
Electrical life	20,000 times		
Mechanical life	300,000 times		
Work specification	Continuous (default) or Intermittent		

LOAD CHARACTERISTIC CURVE



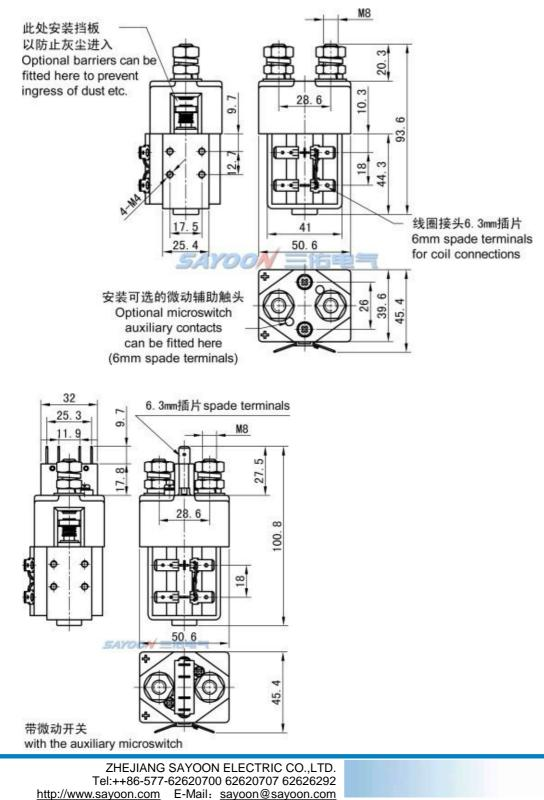


OTHER TECHNICAL PARAMETERS

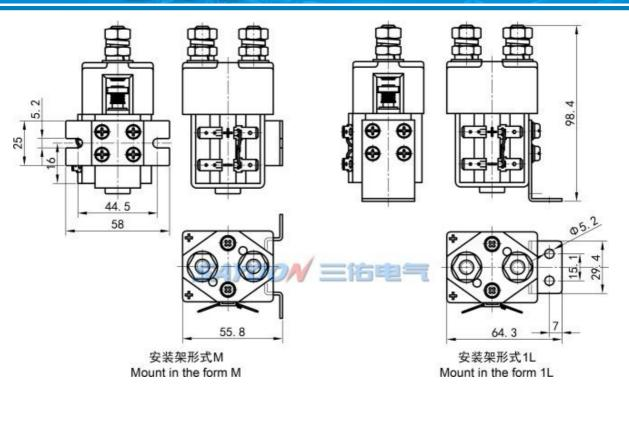
Contact material	Ag alloy		
Load terminal type	M8 Screw		
Coil terminal type	6.3mm spade terminals		
Auxiliary contact rated load (optional)	2A/48VDC, 5A/24VDC		
Testing organization certification	CCC,CE,FCC		

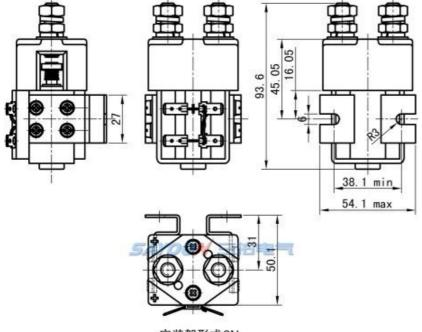
Note:As regarding to the different using environments of customers which requires different focus of the functions, and in order to improve the comprehensive properties of our products, sayoon may adjust the coil parameters, temperature rise and so on. The above parameters are for reference only, For details, please refer to the guidelines for selection and use of the SAYOON DC contactor.

INSTALLATION DIAGRAM



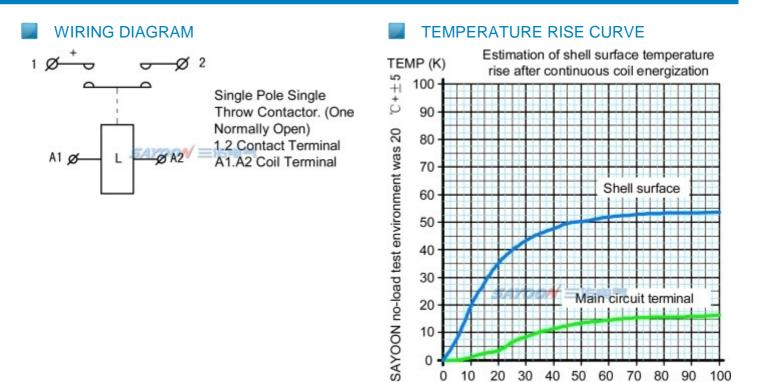
ISO45001 CE FC RoHS





安装架形式2N Mount in the form 2N

Time (minute)



FEATURES

Suitable for electric forklift, battery cars, tractors, excavators, brick machine, cleaning vehicles, automotive air-conditioning, communication power supply, uninterruptible power supply, power supply switches such as electroplating electronic control system control circuit, has the advantages of small volume, large load capacity, long service life, easy maintenance and other characteristics, welcomed by users. The products in accordance with the standard of the JB2286-78, JB3974-85, YD / 585-92, YD / T512-92 requirements; the plant and related test unit test, meet the standard requirements, the user use for many years, the maximum to meet user needs, quality and reliable.

3D NUMERICAL AND MODELING INTERACTIVE DISPLAY

ZJW100A-M: <u>http://www.sayoon.com/en/v3d/p.html?type=czw100a-m</u> ZJW100A-2L: <u>http://www.sayoon.com/en/v3d/p.html?type=czw100a-2l</u>