









ntactor ZJWT200L DC Contactor



USES

This product have a switching phase contacts, for electric vehicles, telecommunication equipment, engineering machinery, car batteries, electric forklift trucks, trains, ships, electronic control systems such as uninterruptible power supply.

ZJW	Ţ	<u>200L</u>	<u>-S</u>	<u>-C</u>	<u>-M</u>	<u>-</u> _	<u>/24V</u>
1	2	3	4	5	6	7	8

- 1 Product type
- 2 Circuit structure
- 3 Rated current
- 4 Auxiliary switch: None Without auxiliary switch; S With auxiliary switch
- 5 Magnetic blowouts
- 6 Mounting bracket type: M Horizontal (default), 2L Two vertical, 4L Four vertical, N Multi-functional vertical
- 7 Other function codes: I: With suppressor diode, R: With pre-charged resistance ,CO: Continuous , IN:
- 8 Coil rated voltage: 6V,12V,24V,36V,48V,60V,72V,84V,120V,150V,220V etc.

USE OF THE ENVIRONMENT

ORDER INSTRUCTION

Contact lead M8 tightening	⇒9.0 appropriate	U.N.W.	1800g
Coil lead-out torque (N.m)	≯0.8 appropriate	U.G.W.	1850g
Ambient temperature	Ambient temperature -25~+70°C		
Relative humidity	+20℃ 98%		
Vibration freq. atthe fixed	3G, 1 \sim 50Hz amplitude 0.5mm		
Concussion	(60 \sim 100) time/minute \sim		
Altitude	2000m		
Installation direction	Random	Mounting bracket type	M Horizontal (default), 2L Two vertical,
International protection	International protection IP40 (According IEC60947)		4L Four vertical, N Multi-functional

ORDER FORM DESCRIPTION

When ordering, please state the following: name, full model, control coil voltage specification, installation frame type, whether with auxiliary contact, order quantity. For example: DC Contactor CZWT200L/24V 100pcs, indicating the load rated current 200A, without auxiliary contact, default mounting bracket, coil control voltage 24V purchase 100pcs. Special voltage specification products, such as user needs can be special order.









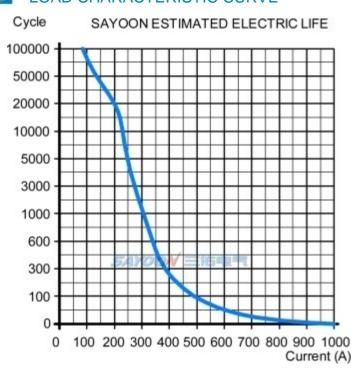


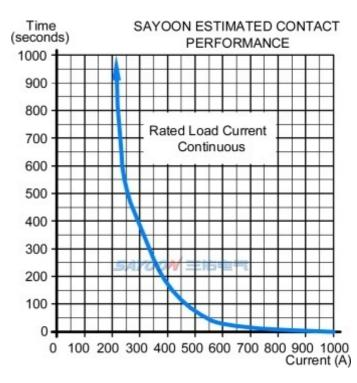
TECHNICAL PARAMETERS

(Version 1.54)

SAYOON Product Type	ZJWT200L			
Contact form	Convert the two groups (DPDT)			
Coil Rated voltage (DC V)	6V,12V,24V,36V,48V,60V,72V,84V,120V,150V,220V etc.			
Contact voltage (DC V)	≤80V			
Rated load current of contact 48V circuit (DC-1)	200A			
Typical voltage drop across contacts per 100A	≤80mV			
The cooling pull-in voltage at (20±5) [°] C (V)	≤70%			
The cooling drop-out voltage at (20±5)℃ (V)	≤35%, ≥5%			
Working voltage range of 40°C coil	0.8-1.2Us			
Drop-out time (n/o contacts to open)	40ms			
Pull-in time (n/o contacts to close)	12ms			
Maximum bounce time for contact connection	10ms			
Maximum bounce time for contact disconnection	3ms			
Insulation resistance	20ΜΩ			
Electric strength to resist	50Hz/60Hz 1000VAC 1minute			
Typical fault currents which can be ruptured	1000A/5ms at 48V/DC			
Coil power (W)	20-35			
Temperature rise of coil (K)	≤80			
Temperature rise on outgoing terminal (K)	≤65			
Electrical life	20,000 times			
Mechanical life	300,000 times			
Work specification	Continuous or Intermittent(default)			

LOAD CHARACTERISTIC CURVE













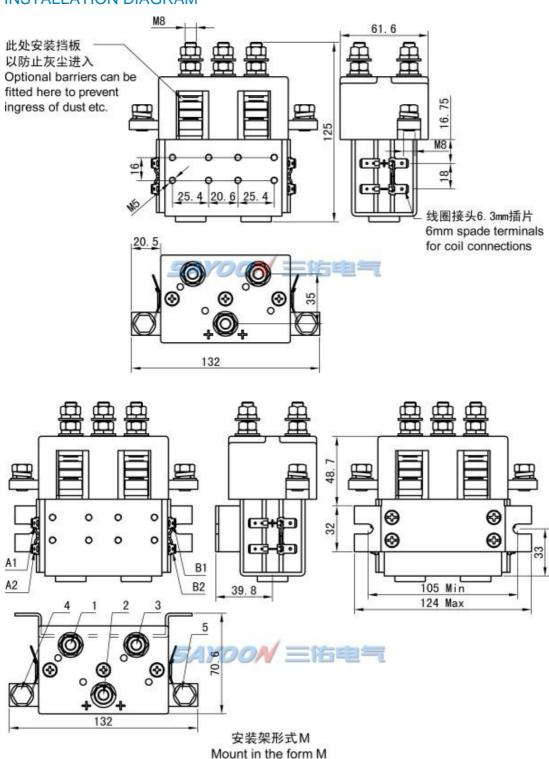


OTHER TECHNICAL PARAMETERS

Contact material	Ag alloy		
Load terminal type	M8 Screw		
Coil terminal type	6.3mm spade terminals		
Auxiliary contact rated load (optional)	2A/48VDC, 5A/24VDC		
Testing organization certification	CE,FCC		

Note: As regarding to the different using environments of customers which requires different focus of the functions, and in order to improve the comprehensive properties of our products, sayoon may adjust the coil parameters, temperature rise and so on. The above parameters are for reference only, For details, please refer to the guidelines for selection and use of the SAYOON DC contactor.

INSTALLATION DIAGRAM





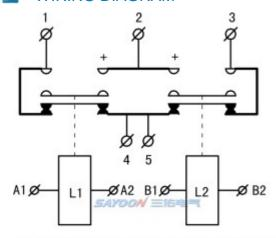








WIRING DIAGRAM

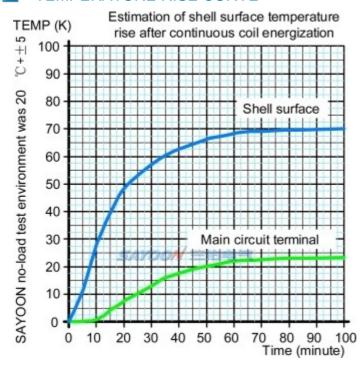


Paired Single Pole Double Throw Contactor. 1.2.3.4.5 Contact Terminal A1.A2.B1.B2 for the two sets of coil terminal

Moter field Moter armature A1 A2 B1 L2 B2

Paired Single Pole Double Throw Contactor for motor reversing 1.2.3.4.5 Contact Terminal A1, A2, B1, B2 for the two sets of coil terminal

TEMPERATURE RISE CURVE



FEATURES

Suitable for electric forklift, battery cars, tractors, excavators, brick machine, cleaning vehicles, automotive air-conditioning, communication power supply, uninterruptible power supply, power supply switches such as electroplating electronic control system control circuit, has the advantages of small volume, large load capacity, long service life, easy maintenance and other characteristics, welcomed by users. The products in accordance with the standard of the JB2286-78, JB3974-85, YD / 585-92, YD / T512-92 requirements; the plant and related test unit test, meet the standard requirements, the user use for many years, the maximum to meet user needs, quality and reliable.

3D NUMERICAL AND MODELING INTERACTIVE DISPLAY

ZJWT200L-M: http://www.sayoon.com/en/v3d/p.html?type=czwt150a-m